## Handwriting 1

FOR YOUNG CATHOLICS



**SECOND EDITION** 

## **HANDWRITING 1 FOR YOUNG CATHOLICS**

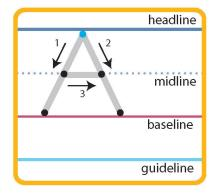
Introduction	vii
Unit 1: Letters of the Alphabet	1
<b>Unit 2</b> : Numerals 1 – 10	81
Unit 3: Letters with Similar Strokes	95
Index	227

## UNIT 1 LETTERS OF THE ALPHABET



5

Nam	e																					

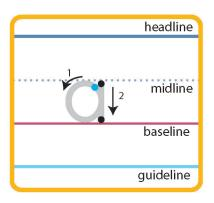


- 1. Touch the blue dot on the headline; slant left to the dot on the baseline; lift.
- 2. Touch the blue dot on the headline; slant right to the dot on the baseline; lift.
- 3. Touch the dot on the midline; slide right to the dot; lift.

Trace and copy.

St. Ann, pray for us.


Handwriting 1 for Young Catholics



Trace and copy.


Touch the blue dot below the midline; circle back counterclockwise all the way around. Push up straight to the dot on the midline. Pause; pull down straight to the dot on the baseline. Lift.

đ	Q	d	q	Q
a	Q	d	Q	Q
<u> </u>	<u> </u>	<u> </u>	<u> </u>	d



The Crowning of Mary as Queen of Heaven: Fifth Glorious Mystery





lame	

Trace and copy.



nuts cube fun dune

rule tune run mule

## HANDWRITING FOR YOUNG CATHOLICS



**Batalha Abbey** Batalha, Portugal





